## 2020-21 Basic Financial Statements

Michael Cohen & Michele Nix Financial Office



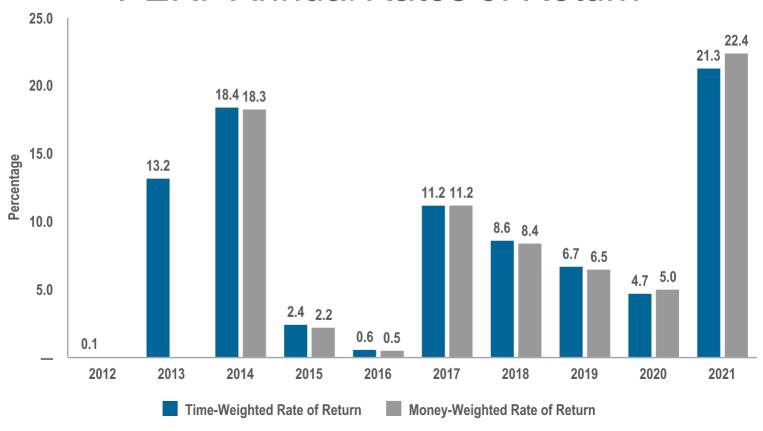
# 2020-21 Financial Highlights

#### **PERF**

- Total net assets \$477.3 billion
- Annual money weighted rate of return of 22.4% resulting from strong absolute performance in CalPERS Private and Public Equity programs.



## PERF Annual Rates of Return



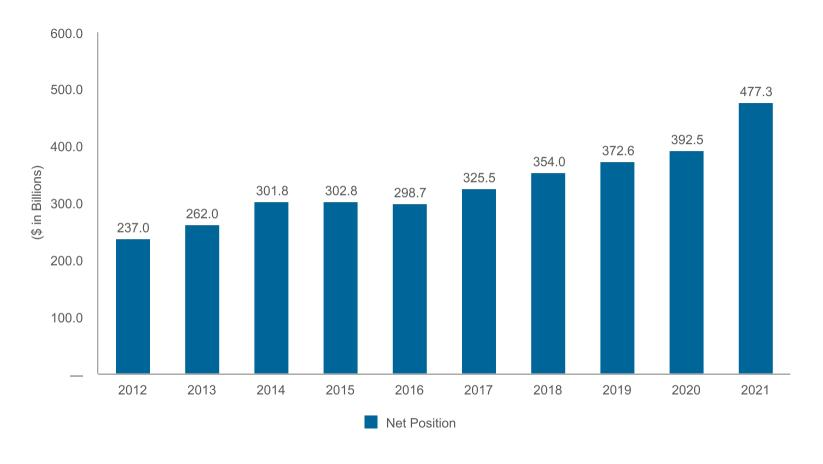


#### Measuring Rates of Return (ROR)

- The time-weighted rate of return measures the compounded growth rate over the period being measured, while eliminating the distorting effects of inflows and outflows of cash. Time-weighted ROR reporting is the standard for investment performance.
- The money-weighted rate of return expresses investment performance, net of investment expenses, adjusted for the changing amounts invested. Money-weighted ROR reporting is a GASB requirement.

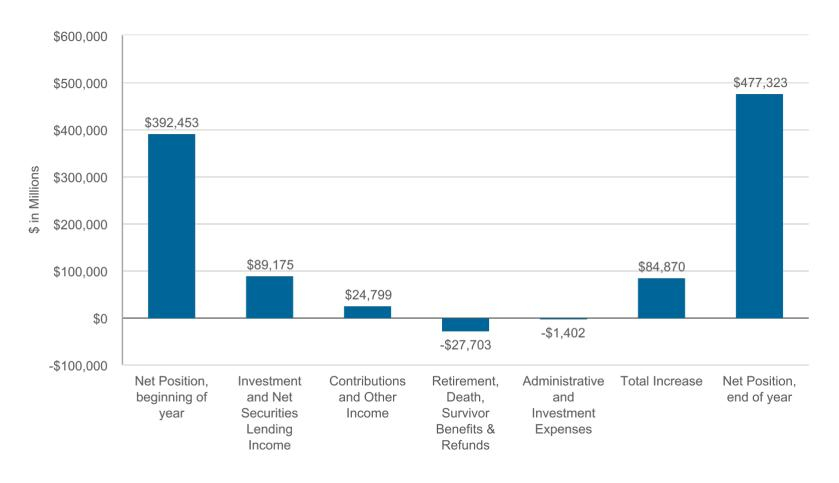


## **PERF Net Position**



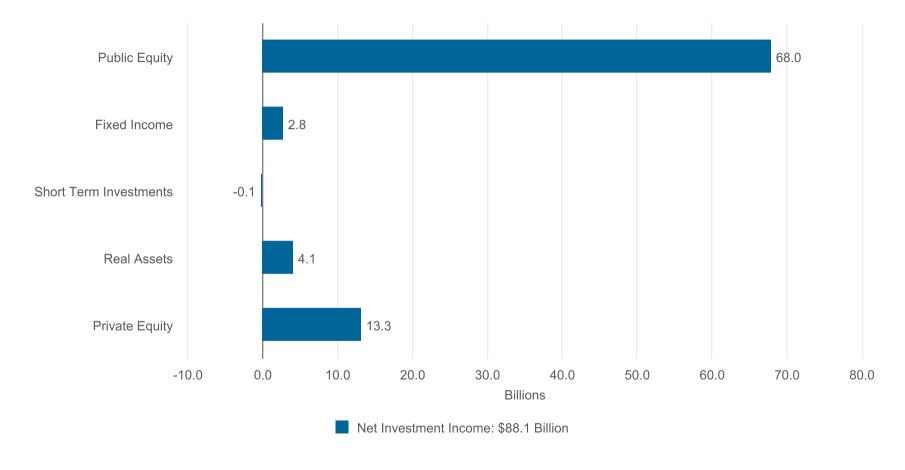


#### PERF Changes in Net Position For the Year ended June 30, 2021



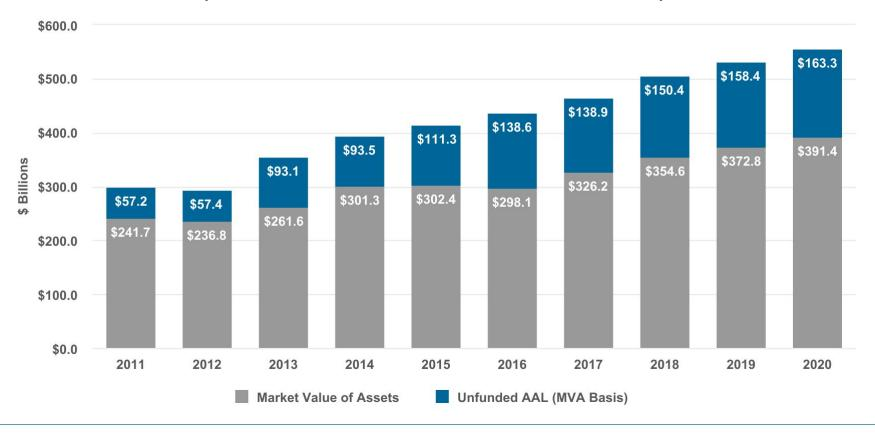


## PERF Sources of Investment Income





# PERF Unfunded Liability & Funded Ratio (Market Value of Assets Basis)





# PERF Benefit Payments & Contribution Income





## Questions?

