2023 Preliminary Health Maintenance Organization and Preferred Provider Organization Plan Premiums

Kim Malm
Acting Chief, Health Plan Research & Administration Division
June 14, 2022



Agenda

- Program Updates
- Weighted Premium Averages
- Basic HMO and PPO Plans
- Medicare Advantage and Medicare Supplement Plans
- Rate Development Process Next Steps



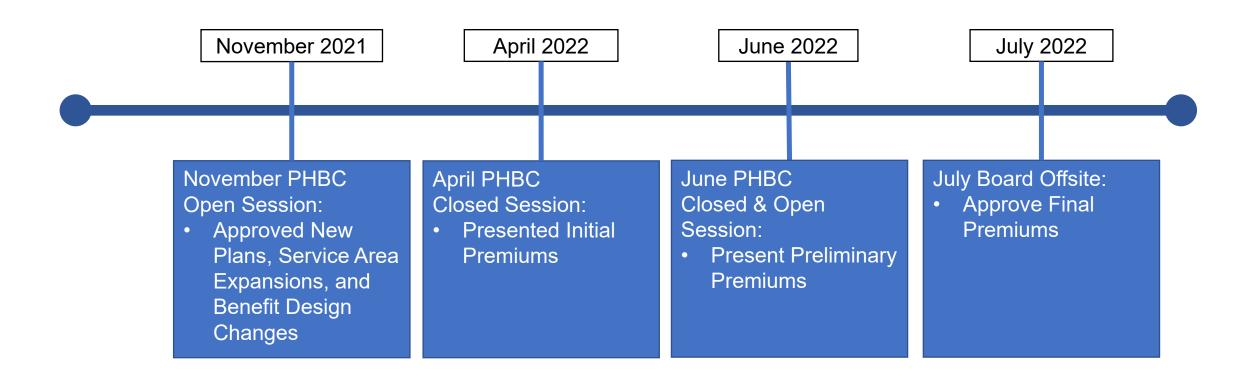


Program Updates

- New Medicare Advantage Plan
- Service Area Expansions
- Benefit Design Changes
- Risk Mitigation
- No premium buydowns for 2023



2023 Health Plan Rate Development Timeline





2023 Basic HMO Premiums

Basic HMO Plan	2022 Published Premium	2023 Preliminary Premium	Percent Change from 2022
Anthem Blue Cross Select HMO	\$848.08	\$903.85	6.58%
Anthem Blue Cross Traditional HMO	\$1,198.07	\$1,116.65	-6.80%
Blue Shield Access+ HMO	\$900.22	\$842.61	-6.40%
Blue Shield Trio HMO	\$742.70	\$761.86	2.58%
Health Net Salud y Más	\$486.51	\$631.89	29.88%
Health Net SmartCare	\$1,007.13	\$993.39	-1.36%
Kaiser Permanente	\$804.67	\$852.68	5.97%
Kaiser Permanente Out of State	\$1,138.95	\$1,155.43	1.45%
Sharp Performance Plus	\$699.21	\$764.96	9.40%
UnitedHealthcare SignatureValue Alliance	\$818.03	\$848.53	3.73%
UnitedHealthcare SignatureValue Harmony	\$737.35	\$722.28	-2.04%
Western Health Advantage HMO	\$741.26	\$760.17	2.55%
Basic HMO Weighted Average Change			4.42%



2023 Basic PPO Premiums

Basic PPO Plan		Published emium	Preliminary Premium	Percent Change from 2022
PERS Gold	\$	650.38	\$ 766.11	17.79%
PERS Platinum		946.78	\$ 1,083.89	14.48%
Basic PPO Weighted Average Change				15.76%



2023 Medicare Advantage Premiums

Medicare Advantage Plan	20	22 Published Premium	202	23 Preliminary Premium	Percent Change from 2022
Anthem Medicare Preferred PPO	\$	360.19	\$	413.59	14.83%
Blue Shield Medicare PPO	\$	353.11	\$	361.90	2.49%
Kaiser Permanente Senior Advantage	\$	302.53	\$	283.25	-6.37%
Kaiser Permanente Senior Advantage Out of State	\$	295.52	\$	274.03	-7.27%
Kaiser Permanente Senior Advantage Summit		New Plan	\$	336.29	N/A
Sharp Direct Advantage HMO	\$	263.85	\$	249.79	-5.33%
UnitedHealthcare Group Medicare Advantage PPO	\$	294.65	\$	299.68	1.71%
UnitedHealthcare Group Medicare Advantage Edge PPO	\$	347.21	\$	357.70	3.02%
Western Health Advantage MyCare Select HMO		314.94	\$	331.11	5.13%
Medicare Advantage Weighted Average Change					-3.23%



2023 Medicare Supplement Premiums

Medicare Supplement PPO Plan	2022 Published Premium		2023 Preliminary Premium		Percent Change from 2022
PERS Gold	\$	377.41	\$	392.71	4.05%
PERS Platinum	\$	381.94	\$	420.02	9.97%
Medicare Supplement Weighted Average					9.83%



Statewide 2022-23 Weighted Average Premium Change for HMO and PPO Plans

Health Coverage Type	Percent Change from 2022
Basic HMO	4.42%
Basic PPO	15.76%
Total Basic	7.27%
Medicare Advantage	-3.23%
Medicare Supplement (PERS Gold & Platinum)	9.83%
Total Medicare	3.69%
Overall (Total)	6.80%



Cost Influencers

- Medical inflation
- COVID-19
- Premium buydowns and snapback from 2022



Healthcare Premium Trend

Health Coverage Type	2022 National Trend ¹	CalPERS 2023 Premium Change Over 2022 ²
Basic HMO	7.11%	4.42%
Dasio i iivio	7.1170	ਜ.ਜ∠ /0
Basic PPO	7.17%	15.76%
Medicare Advantage	4.80%	-3.23%
Medicare Supplement	5.20%	9.83%
Total Health Program	6.86%	6.80%

- 1. Oliver Wyman Carrier Trend Report January 2022's trends are weighted to be directly and evenly comparable to the CalPERS Health Program.
- 2. The premium change over 2022 is a weighted average.



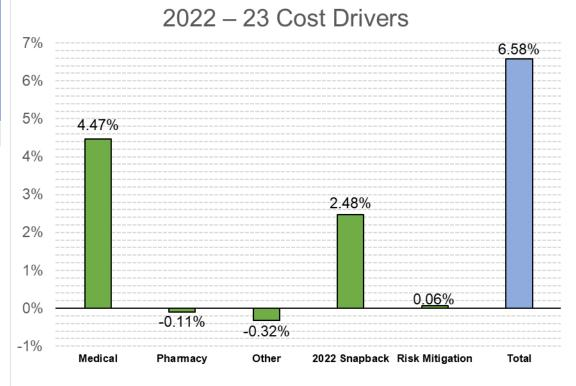


Basic HMO and PPO Plans



Anthem Blue Cross Select HMO (Basic)

2022 Published Premium	2023 Preliminary Premium Before Risk Mitigation	Adjusted Risk Score for 2023	Risk Mitigation Impact	2023 Preliminary Premium	Precent Change from 2022
\$848.08	\$882.62	0.9838	\$21.23	\$903.85	6.58%



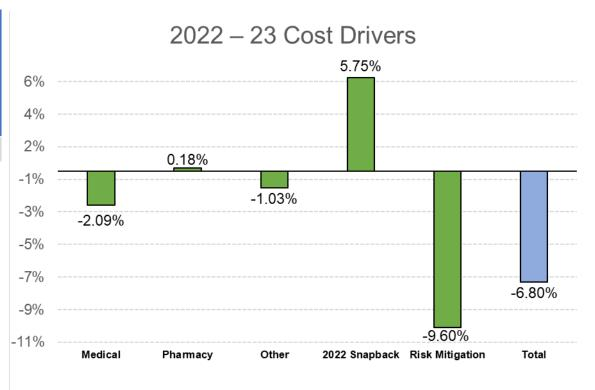
2022 Total Covered Lives: 48,154



Anthem Blue Cross Traditional HMO (Basic)

2022 Published Premium	2023 Preliminary Premium Before Risk Mitigation	Adjusted Risk Score for 2023 ¹	Risk Mitigation Impact	2023 Preliminary Premium	Precent Change from 2022
\$1,198.07	\$1,334.33	1.2121	(\$217.68)	\$1,116.65	-6.80%

^{1.} Credibility adjustments applied for plans with less than 25,000 TCL.



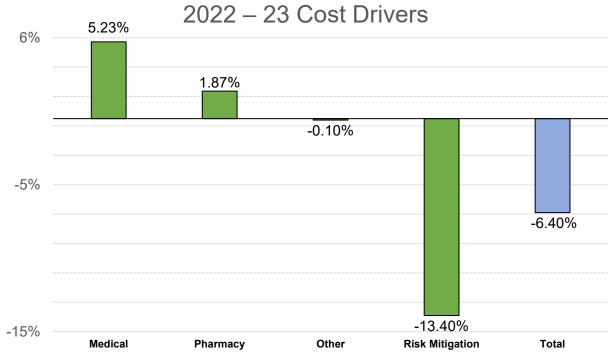
2022 Total Covered Lives: 11,387



Blue Shield Access+ HMO (Basic)

2022 Published Premium	2023 Preliminary Premium Before Risk Mitigation	Adjusted Risk Score for 2023 ¹	Risk Mitigation Impact	2023 Preliminary Premium	Precent Change from 2022
\$900.22	\$1,088.53	1.3275	(\$245.92)	\$842.61	-6.40%

^{1.} Adjusted for service area expansion



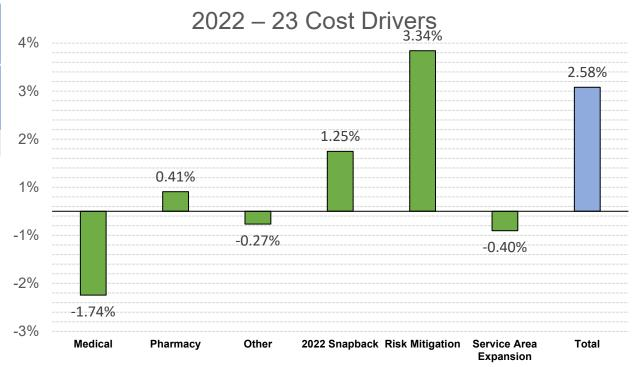
2022 Total Covered Lives: 80,152



Blue Shield Trio HMO (Basic)

2022 Published Premium	2023 Preliminary Premium Before Risk Mitigation	Adjusted Risk Score for 2023 ¹	Risk Mitigation Impact	2023 Preliminary Premium	Precent Change from 2022
\$742.70	\$730.11	0.9630	\$31.75	\$761.86	2.58%

^{1.} Adjusted for service area expansion, as well as a credibility adjustments for plans with less than 25,000 TCL.



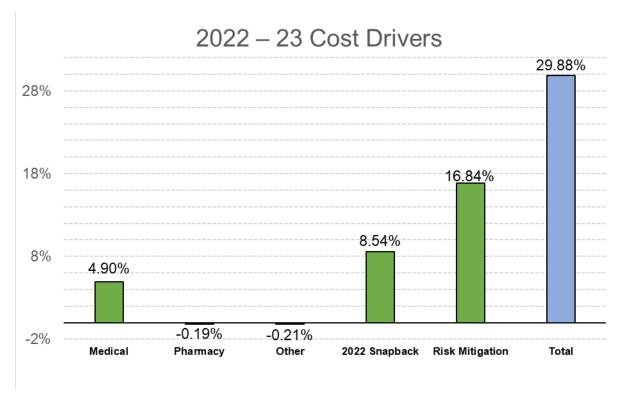
2022 Total Covered Lives: 17,270



Health Net Salud y Mas (Basic)

2022 Published Premium	2023 Preliminary Premium Before Risk Mitigation	Adjusted Risk Score for 2023 ¹	Risk Mitigation Impact	2023 Preliminary Premium	Precent Change from 2022
\$486.51	\$490.60	0.7586	\$141.29	\$631.89	29.88%

^{1.} Credibility adjustments applied for plans with less than 25,000 TCL.



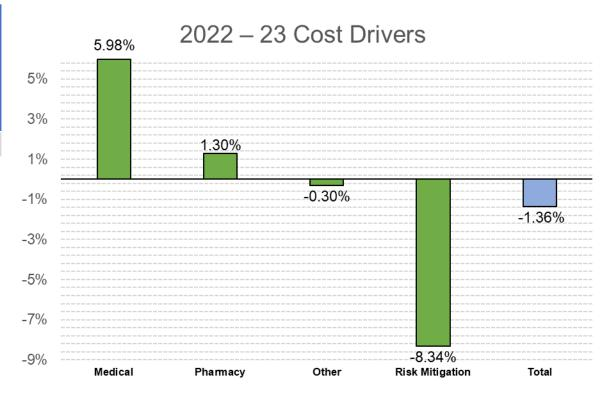
2022 Total Covered Lives: 12,786



Health Net SmartCare (Basic)

2022	2023 Preliminary Premium Before Risk Mitigation	Adjusted	Risk	2023	Precent
Published		Risk Score	Mitigation	Preliminary	Change from
Premium		for 2023 ¹	Impact	Premium	2022
\$1,007.13	\$1,135.22	1.1627	(\$141.83)	\$993.39	-1.36%

^{1.} Credibility adjustments applied for plans with less than 25,000 TCL.

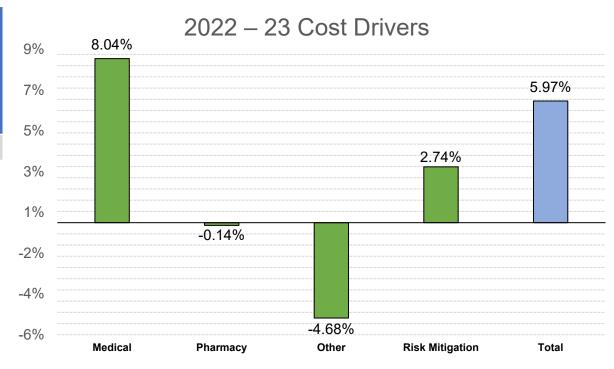


2022 Total Covered Lives: 10,888



Kaiser Permanente (Basic)

2022 Published Premium	2023 Preliminary Premium Before Risk Mitigation	Adjusted Risk Score for 2023	Risk Mitigation Impact	2023 Preliminary Premium	Precent Change from 2022
\$804.67	\$807.28	0.9525	\$45.40	\$852.68	5.97%



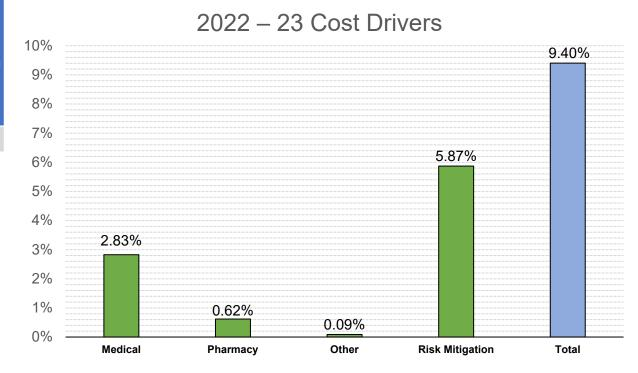
2022 Total Covered Lives: 556,346



Sharp Performance Plus (Basic)

2022 Published Premium	2023 Preliminary Premium Before Risk Mitigation	Adjusted Risk Score for 2023 ¹	Risk Mitigation Impact	2023 Preliminary Premium	Precent Change from 2022
\$699.21	\$682.17	0.8897	\$82.79	\$764.96	9.40%

^{1.} Credibility adjustments applied for plans with less than 25,000 TCL.

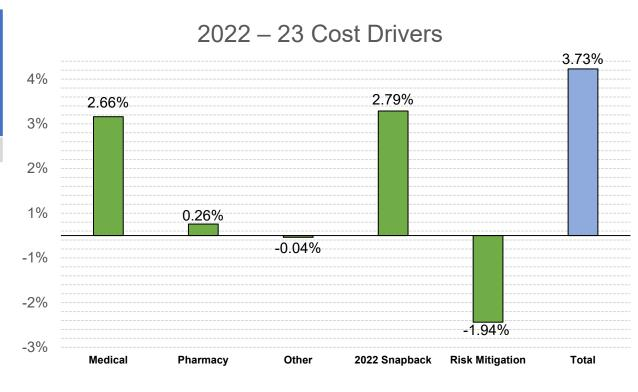


2022 Total Covered Lives: 14,812



UnitedHealthcare SignatureValue Alliance (Basic)

2022 Published Premium	2023 Preliminary Premium Before Risk Mitigation	Adjusted Risk Score for 20231	Risk Mitigation Impact	2023 Preliminary Premium	Precent Change from 2022
\$818.03	\$854.83	1.0170	(\$6.30)	\$848.53	3.73%



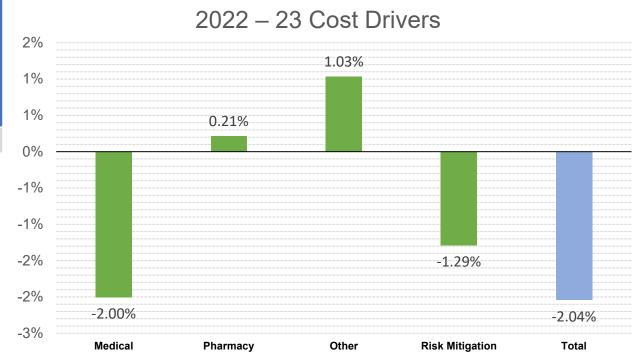
2022 Total Covered Lives: 76,595



UnitedHealthcare SignatureValue Harmony (Basic)

2022	2023 Preliminary Premium Before Risk Mitigation	Adjusted	Risk	2023	Precent
Published		Risk Score	Mitigation	Preliminary	Change from
Premium		for 2023 ¹	Impact	Premium	2022
\$737.35	\$678.49	0.9418	\$43.79	\$722.28	-2.04%

^{1.} Credibility adjustments applied for plans with less than 25,000 TCL.



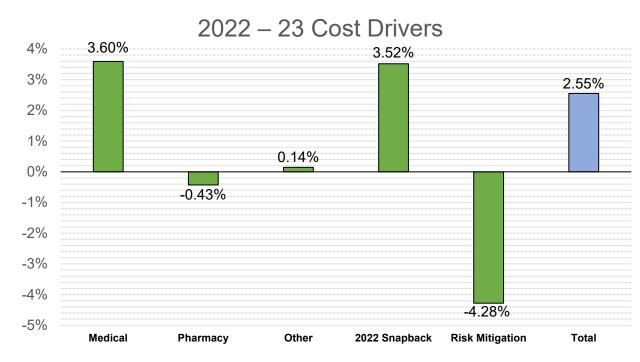
2022 Total Covered Lives: 2,679



Western Health Advantage HMO (Basic)

2022 Published Premium	2023 Preliminary Premium Before Risk Mitigation	Adjusted Risk Score for 2023 ¹	Risk Mitigation Impact	2023 Preliminary Premium	Precent Change from 2022
\$741.26	\$810.16	1.0800	(\$49.99)	\$760.17	2.55%

^{1.} Credibility adjustments applied for plans with less than 25,000 TCL.

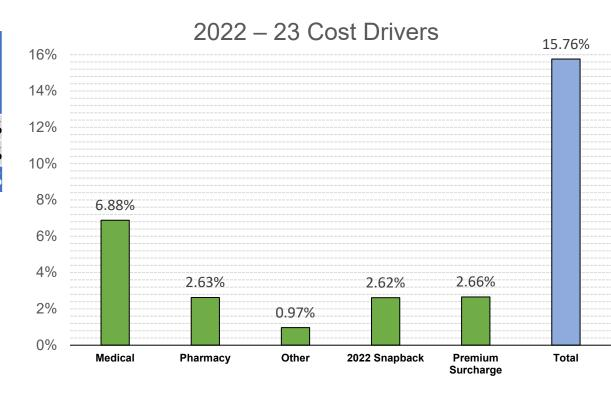


2022 Total Covered Lives: 13,348



Basic PPO Plans

Basic PPO Plan	2022 ublished remium	2023 reliminary Premium	change in emium (\$)	Change in Premium (%)
PERS Gold	\$ 650.38	\$ 766.11	\$ 115.73	17.79%
PERS Platinum	\$ 946.78	\$ 1,083.89	\$ 137.11	14.48%
Basic PPO Weighted Average				15.76%

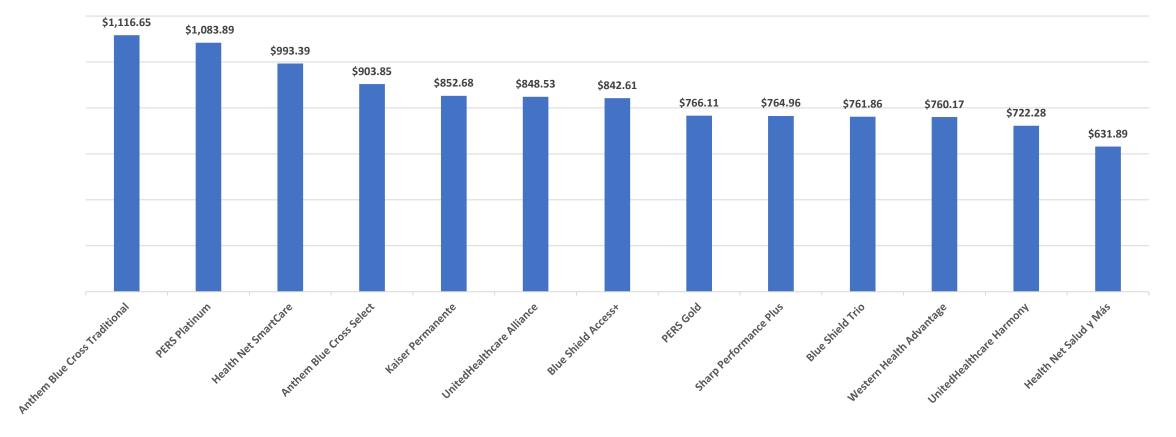


PERS Gold 2022 Total Covered Lives: 124,111

PERS Platinum 2022 Total Covered Lives: 153,356



2023 Basic HMO and PPO Plan Premiums





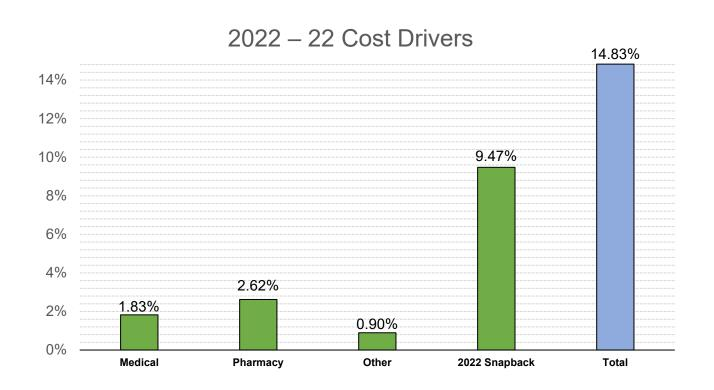


Medicare Advantage and Medicare Supplement Plans



Anthem Medicare Preferred PPO

2022 Published Premium	2023 Preliminary Premium	Pr	ange in emium er 2022 (\$)	Change in Premium Over 2022 (%)
\$360.19	\$413.59	\$	53.40	14.83%

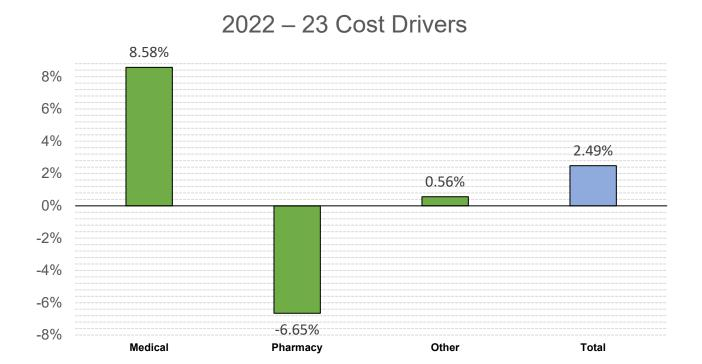


2022 Total Covered Lives: 5,412



Blue Shield Medicare PPO

2022 Published Premium	2023 Preliminary Premium	Pr	ange in emium er 2022 (\$)	Change in Premium Over 2022 (%)
\$353.11	\$361.90	\$	8.79	2.49%

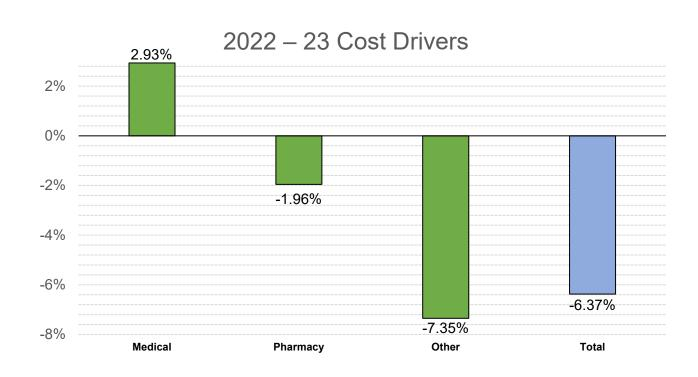


2022 Total Covered Lives: 591



Kaiser Permanente Senior Advantage (Medicare)

2022 Published Premium	2023 Preliminary Premium	Pi	nange in remium r 2022 (\$)	Change in Premium Over 2022 (%)
\$302.53	\$283.25	\$	(19.28)	-6.37%



2022 Total Covered Lives: 110,865



Kaiser Permanente Senior Advantage Summit (Medicare)

New Medicare Advantage Plan for 2023

2022 Published Premium	2023 Preliminary Premium	Promium	Change in Premium Over 2022 (%)
New Plan	\$336.29	N/A	N/A

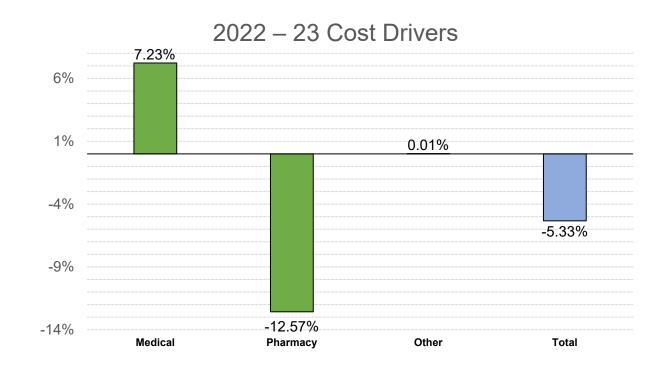
Kaiser Senior Advantage Summit is being offered as an additional Kaiser Medicare Advantage plan option for our members.

Summit plan offers \$0 copay for most services; however, copays for emergency room visits, pharmacy benefits, acupuncture, and chiropractic will remain at current levels.



Sharp Direct Advantage HMO (Medicare)

2022 Published Premium	2023 Preliminary Premium	Pi	ange in emium r 2022 (\$)	Change in Premium Over 2022 (%)
\$263.85	\$249.79	\$	(14.06)	-5.33%

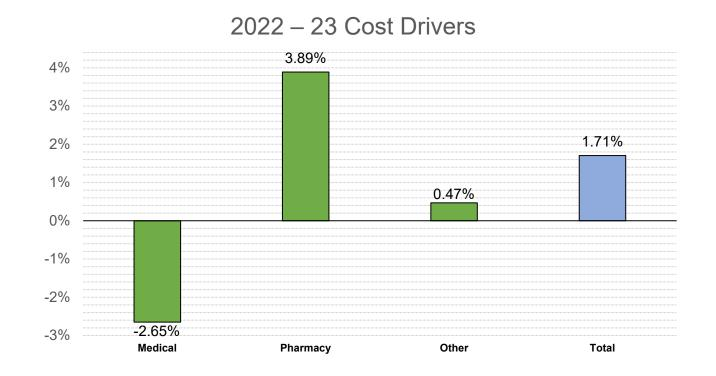


2022 Total Covered Lives: 170



UnitedHealthcare Group Medicare Advantage PPO

2022 Published Premium	2023 Preliminary Premium	Pr	ange in emium · 2022 (\$)	Change in Premium Over 2022 (%)
\$294.65	\$299.68	\$	5.03	1.71%

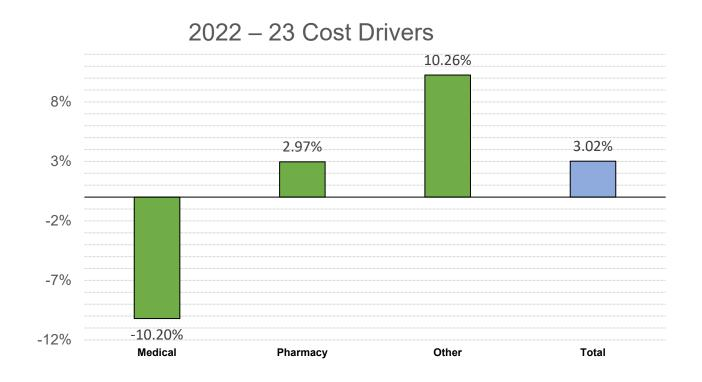


2022 Total Covered Lives: 44,667



UnitedHealthcare Group Medicare Advantage Edge PPO

2022 Published Premium	2023 Preliminary Premium	Pre	ange in emium 2022 (\$)	Change in Premium Over 2022 (%)
\$347.21	\$357.70	\$	10.49	3.02%

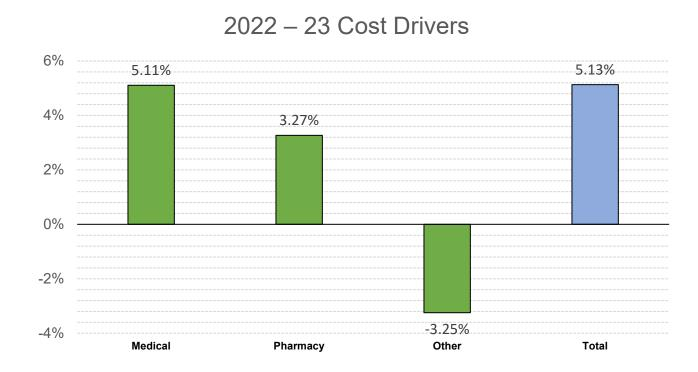


2022 Total Covered Lives: 2,061



Western Health Advantage MyCare Select HMO (Medicare)

2022 Published Premium	2023 Preliminary Premium	Pr	ange in emium · 2022 (\$)	Change in Premium Over 2022 (%)
\$314.94	\$331.11	\$	16.17	5.13%



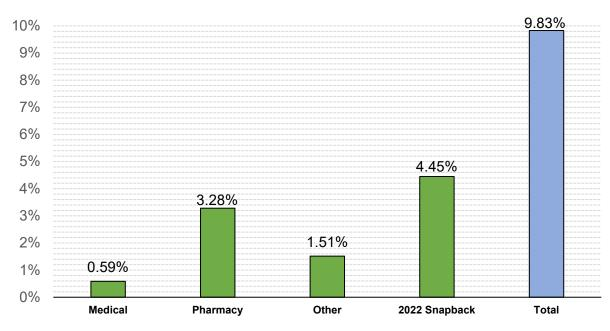
2022 Total Covered Lives: 57



Medicare Supplement Premiums

Medicare Supplement PPO Plans	2022 Published Premium	2023 Preliminary Premium	Change in Premium (\$)	Change in Premium (%)
PERS Gold	\$377.41	\$392.71	\$15.30	4.05%
PERS Platinum	\$381.94	\$420.02	\$38.08	9.97%
Medicare Supplement Weighted Average				9.83%

2022 - 23 Cost Drivers

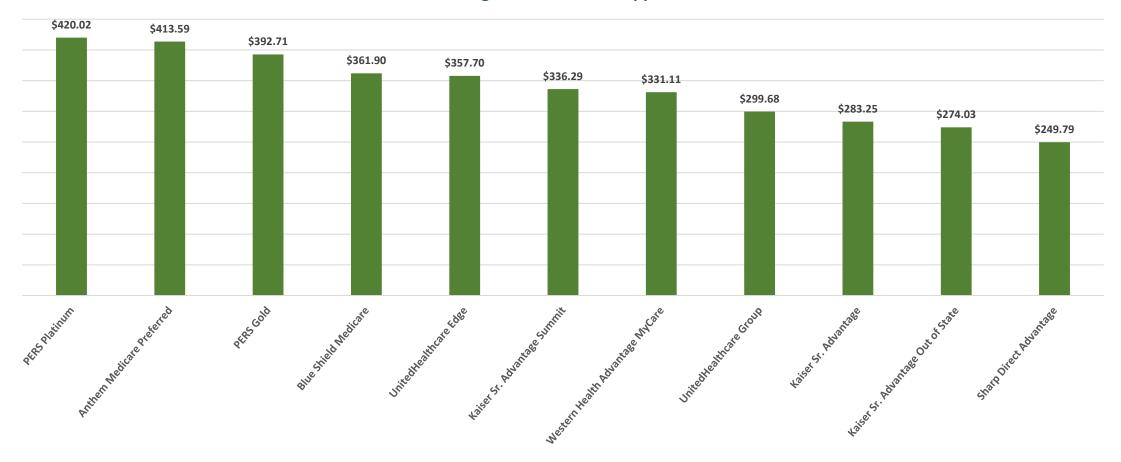


PERS Gold Medicare Supplement 2022 Total Covered Lives: 3,318

PERS Platinum Medicare Supplement 2022 Total Covered Lives: 147,135



2023 Medicare Advantage and Medicare Supplement Plan Premiums





Rate Development Process Next Steps

