## **Executive Summary**

This annual report summarizes the Pension Contract Management Program's (PCMP) work for fiscal year 2021-22. It's divided into two primary sections: Pension Contract Activity and Delinquency and Collections Activity. The Pension Contract Activity section includes the summary of contract activities for new agencies, amendments, and terminations. The Delinquency and Collections Activity section provides a summary of delinquency activity, trend analysis, and remedies provided to employers with financial challenges.

During FY 2021-22, there were five new pension contracts, 39 contract amendments, two mergers, and two voluntary pension contract terminations. There was no involuntary pension contract termination for the year. PCMP met its strategic measure by maintaining an average of 98.7 percent of employers' current on their pension obligations for each quarter. For FY 2021-22, there were 443 delinquencies across 238 employers. As of June 30, 2022, there were 23 active delinquency cases totaling \$511,400. As of the end of August, 11 cases have been resolved, and the remaining active delinquencies are cases mostly related to arrears contributions, which are pending validation of the assessments.

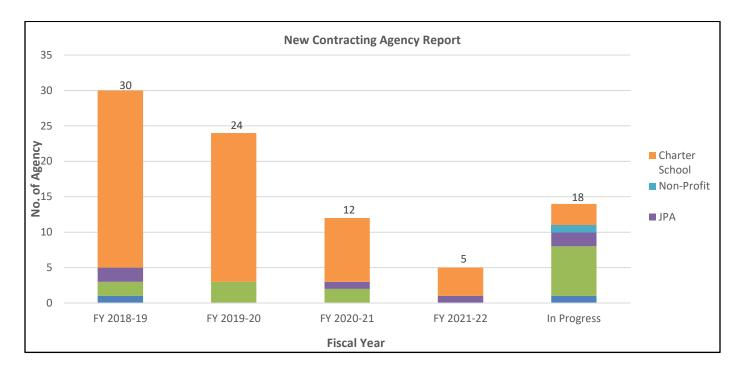
## **Program Overview**

PCMP works with public agencies to establish, amend, and/or terminate contracts for retirement benefits as well as determine charter schools' eligibility to participate in CalPERS pension program. The PCMP team provides consultation on Public Employees' Retirement Law (PERL) and compliance for potential new contracting public agencies and existing public agency contracts for pension benefits. The program area works with contracting agencies in requesting valuations and contract amendments to increase, change, or decrease optional benefits. PCMP also provide education to public agencies regarding the process of retirement contract terminations and addressing outstanding receivables related to contracted benefits and employer contributions.

### **Pension Contracts Activity Section**

#### **New Contracting Agencies**

Five new agencies contracted with CalPERS for pension benefits during FY 2021-22, four charter schools, and one public agency. Charter schools made up the largest number of new participants in the system for the past four years. The following chart shows the number of new pension contracts with CalPERS for the past four fiscal years and the in progress contracts for FY 2022-23.

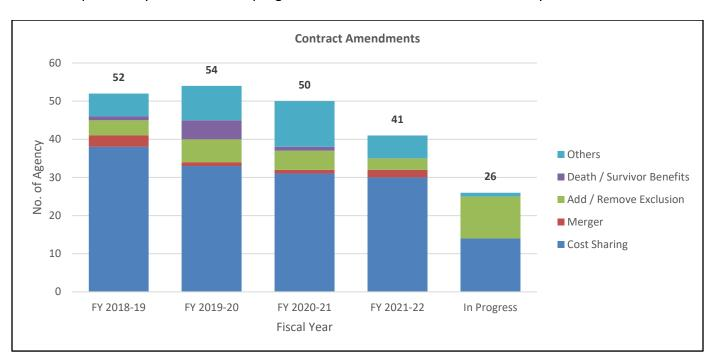


Below is the list of new agencies who joined during FY 2021-22:

- Audeo Valley Charter School
- Forest Charter School
- Sparrow Academy
- South San Joaquin County Fire Authority
- Twin Ridges Home Study Charter

#### **Contract Amendments**

PCMP processed 41 pension contract amendments – 30 for cost-sharing, three add/remove member categories, one add/remove an exclusion, five miscellaneous, and two contract mergers. Appendix 2 provides the complete list of amendment agencies. The following chart shows the total number of amendments PCMP processed for the past four years and the in-progress amendments for the current fiscal year.

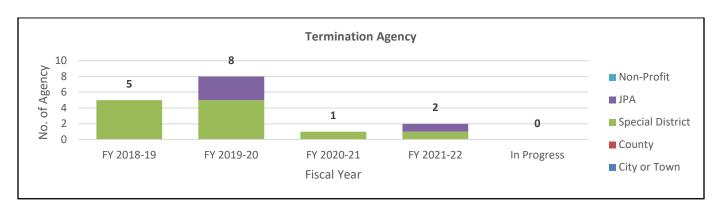


Below is the list of agencies who completed contract mergers during the FY 2021-22:

- Aptos/La Selva Fire Protection Agency merged into Central Fire Protection District of Santa Cruz County
- Redwood Empire Municipal Insurance Fund merged into California Intergovernmental Risk Authority

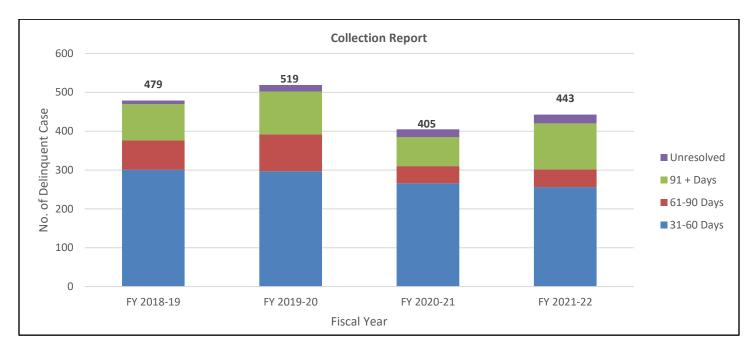
#### **Contract Terminations**

PCMP processed two terminations. Appendix 3 provides the complete list of agencies who terminated contracts with CalPERS during the FY 2021-22. The following chart shows the number of terminating agencies during the past four fiscal years and that no terminations are currently in progress.



# **Delinquency and Collection Activity Section**

During the FY 2021-22, we reached out to 238 employers to collect 443 delinquent cases. Throughout the year, the delinquency rate was consistently below 2%, which met the enterprise performance objective. The average quarterly delinquency rate for the FY 2021-22 was 1.3%. The following chart shows the number of delinquent cases for the past four fiscal years.



The table below shows the breakout of the collection activities during the past four fiscal years. During FY 2021-22, we experienced higher delinquent cases for unfunded liability payments and arrears contributions than the past three years.

Collection Report by Type					
Collection Type	Fiscal Year 2018-19	Fiscal Year 2019-20	Fiscal Year 2020-21	Fiscal Year 2021-22	
Arrears Contribution	60	43	80	147	
Normal Cost Contribution	356	384	261	178	
Termination Cost	2	6	0	4	
UAL Payment	52	69	44	91	
Unresolved Case at the end of the fiscal year	9	17	20	23	
Total	479	519	405	443	

### **Active Payment Plans**

PCMP utilizes two primary repayment approaches for a case-by-case remedy to employers experiencing financial challenges. First, for employers experiencing acute and temporary financial challenges, PCMP may provide a short-term payment arrangement not to exceed three to four months within the collections process. In FY 2021-22, one agency received a short-term payment arrangement, and is current on their pension obligations. For employers with longer-term but still temporary and surmountable financial challenges, PCMP, in conjunction with the Actuarial and Legal Offices, may offer a payment plan that sustains the employer and protects their members' accrued benefits. Currently, there are five employers with special circumstances on formal payment plans, four are related to termination costs and one for unfunded accrued liability (UAL) costs. All five are current in their payment schedules. The following table shows the list of agencies with payment plans.

Active Payment Plans					
Agency Name	Type of Payment	Total Outstanding Amount	Payment Term	Account Status	
Central Sierra Planning Council	Termination Unfunded Liability	\$278,692	5-Year	Current	
City of Placentia	Termination Unfunded Liability	\$890,505	5-Year	Current	
Samoa Peninsula Fire Protection District	Annual Unfunded Liability	\$257,939	2-Year	Current	
San Luis Obispo Regional Transit Authority	Termination Unfunded Liability	\$635,552	5-Year	Current	
Shasta LAFCO	Termination Unfunded Liability	\$186,189	7-Year	Current	

## Appendix 1 - Public Agencies Demographics and Funded Status<sup>1</sup>

The information for the below tables is based on the most recent available actuarial valuation data from the June 30, 2020 valuation reports. When updated valuation data for 2021 becomes available in September 2022, it will be included in the subsequent PCMP report.

The table below shows the breakout by agency type for the contracting public agencies; the total members, the unfunded liabilities and funded status associated to these agencies.

Public Agency Demographics Summary As of June 30, 2020						
# of % of Total Total % of Total Current UAL & Funded % Agency Type Agencies Agencies Participants² Participants (\$ in Millions)						
City and Town	451	29.91%	424,704	51.16%	\$40,526	70.28%
County	38	2.52%	225,978	27.22%	\$15,891	70.74%
Special District <sup>3</sup>	798	52.92%	132,551	15.97%	\$10,205	73.52%
JPA	159	10.54%	27,897	3.36%	\$992	77.46%
Non-Profit	62	4.11%	19,036	2.29%	\$451	80.04%
Total	1,508	100.00%	830,166	100.00%	\$68,065	71.14%

Data Source: June 30, 2020 Annual Valuation Reports

The table below shows the funded status of the contracting public agencies breakout by agency type and in 10% increments.

Public Agency Funded Status Summary As of June 30, 2020								
Agency Type 0% - 50%   >50%- 60%   >60%-70%   >70%-80%   >80%-90%   >90%-100%   >100%   Total								
City or Town	0	1	176	214	27	32	1	451
County	0	1	25	12	0	0	0	38
Special District <sup>2</sup>	2	8	111	477	129	54	17	798
JPA	1	0	20	88	33	17	0	159
Non-Profit	0	0	12	27	18	3	2	62
Total	3	10	344	818	207	106	20	1,508

<sup>&</sup>lt;sup>1</sup>Data Source: June 30, 2020 Annual Valuation Reports

Includes members who have service in more than one rate plan

<sup>&</sup>lt;sup>3</sup>Represents special districts in California who formed and are governed under a specific California government Code, such as fire protection districts, sanitation districts, transit district, and utility district and water district.

<sup>&</sup>lt;sup>2</sup>Represents special districts in California who formed and are governed under a specific California government Code, such as fire protection districts, sanitation districts, transit district, and utility district and water district.

# **Appendix 2 – Contract Amendment Report**

CalPERS Contract Amendment Listing Fiscal Year 2021-22					
Amendment					
Agency Name	Agency Type	Effective Date	Amendment Type		
			GC 7522.25(d) (Add new category -		
Bolinas Fire Protection District	Fire District	3/7/2022	Miscellaneous)		
California Intergovernmental					
Risk Authority (PARSAC)	Miscellaneous	6/1/2022	GC 20508 (Merger)		
Central Fire Protection District					
of Santa Cruz County	Fire District	7/24/2021	GC 20508 (Merger)		
			GC 20516 (Employees Sharing		
City of American Canyon	City or Town	11/13/2021	Additional Cost)		
		05/10/0001	GC 20516 (Employees Sharing		
City of Anderson	City or Town	06/12/2021	Additional Cost)		
C'I of A down	C'I T	40/46/2024	GC 20516 (Employees Sharing		
City of Anderson	City or Town	10/16/2021	Additional Cost)		
City of Bouledon	City on Town	4/17/2022	GC 20516 (Employees Sharing		
City of Berkeley	City or Town	4/17/2022	•		
City of Bishop	City or Town	5/30/2022	GC 20434 (Local Firefighter Reclass)		
City of Devilors	C'I T	6/27/2024	GC 20516 (Employees Sharing		
City of Burbank	City or Town	6/27/2021	Additional Cost)		
City of Developed	City on Town	6/42/2022	GC 20516 (Employees Sharing		
City of Burbank	City or Town	6/12/2022	Additional Cost)		
City of Chico	City or Town	2/27/2022	GC 20423.5 (Local Safety Member Reclass)		
City of Chico	City or Town	2/21/2022	GC 20516 (Employees Sharing		
City of Corcoran	City or Town	7/1/2021	Additional Cost)		
City of Corcorain	City of Town	7/1/2021	GC 20516 (Employees Sharing		
City of Davis	City or Town	8/23/2021	Additional Cost)		
City of Davis	City of Town	0/23/2021	GC 20516 (Employees Sharing		
City of Fountain Valley	City or Town	1/8/2022	Additional Cost)		
city of Fouritain valley	city of Town	1/0/2022	GC 20516 (Employees Sharing		
City of Fountain Valley	City or Town	6/25/2022	Additional Cost)		
	,	0, 20, 2022	GC 7522.25(d) (Add new category -		
City of Lathrop	City or Town	9/18/2021	Police)		
		-	GC 20903 (Two Years Additional		
City of Lemoore	City or Town	10/22/2021	Service Credit)		
,	,		GC 20516 (Employees Sharing		
City of Lodi	City or Town	1/10/2022	Additional Cost)		
			GC 20516 (Employees Sharing		
City of Lodi	City or Town	3/21/2022	Additional Cost)		
			GC 20516 (Employees Sharing		
City of Lodi	City or Town	10/4/2021	Additional Cost)		
City of Lomita			GC 20516 (Employees Sharing		
City of Lorinta	City or Town	7/10/2021	Additional Cost)		

# **Appendix 2 Continued**

Agency Name Agency Type  GC 20516 (Employees Sharing City of Lompoc City or Town  S/7/2022 Additional Cost)  GC 20516 (Employees Sharing GC 20516 (Employees Sharing Additional Cost)  GC 20516 (Employees Sharing City of Monterey City or Town  City or Town
City of Lompoc  City or Town  S/7/2022 Additional Cost)  GC 20516 (Employees Sharing  3/26/2022 Additional Cost)  GC 20516 (Employees Sharing  GC 20516 (Employees Sharing  City of Monterey  City or Town  2/17/2022 Additional Cost)  GC 20516 (Employees Sharing  GC 20516 (Employees Sharing
City of Long Beach City or Town 3/26/2022 Additional Cost) GC 20516 (Employees Sharing GC 20516 (Employees Sharing City of Monterey City or Town 2/17/2022 Additional Cost) GC 20516 (Employees Sharing City of Monterey
City of Long Beach City or Town 3/26/2022 Additional Cost) GC 20516 (Employees Sharing City of Monterey City or Town 2/17/2022 Additional Cost) GC 20516 (Employees Sharing
City of Monterey City or Town 2/17/2022 Additional Cost)  GC 20516 (Employees Sharing Additional Cost)  GC 20516 (Employees Sharing
City of Monterey City or Town 2/17/2022 Additional Cost) GC 20516 (Employees Sharing
GC 20516 (Employees Sharing
C'1 - ( NA 11')   C'1 T   C /0 C /0000   A   1'''   10 - 1'
City of Morgan Hill City or Town 6/26/2022 Additional Cost)
GC 20516 (Employees Sharing
City of Palos Verdes Estates City or Town 4/11/2022 Additional Cost)
GC 20571.5 (Terminate Portion of the
City of Paramount City or Town 3/18/2022 Contract - Police category)
City of Perris City or Town 9/5/2021 GC 20502 (Add Exclusion(s))
GC 20516 (Employees Sharing
City of Redding City or Town 9/19/2021 Additional Cost)
GC 20516 (Employees Sharing
City of Redding City or Town 12/26/2021 Additional Cost)
GC 20516 (Employees Sharing
City of Riverside City or Town 1/7/2022 Additional Cost)
GC 20516 (Employees Sharing
City of San Marcos City or Town 6/25/2022 Additional Cost)
GC 20516 (Employees Sharing
City of Santa Paula City or Town 11/8/2021 Additional Cost)
GC 20516 (Employees Sharing
City of South San Francisco City or Town 7/9/2021 Additional Cost)
GC 20516 (Employees Sharing
County of Amador County 9/5/2021 Additional Cost)
GC 20516 (Employees Sharing
County of Shasta County 1/16/2022 Additional Cost)
El Dorado Hills County Water Water/Flood Control GC 20516 (Employees Sharing
District 7/13/2021 Additional Cost)
Transportation/Transit
North County Transit District District 1/9/2022 GC 20475 (Different Level of Benefits)
Southern California Regional GC 20903 (Two Years Additional
Rail Authority Miscellaneous 10/23/2021 Service Credit)
Water/Flood Control GC 20516 (Employees Sharing
Walnut Valley Water District District 6/25/2022 Additional Cost)
Woodside Fire Protection GC 20516 (Employees Sharing
District Fire District 1/1/2022 Additional Cost)

# **Appendix 3 – Termination Activity Report**

Terminated Agency Listing Fiscal Year 2021-22				
Public Agency Termination Effective Date				
Intelecom Intelligent Telecommunications	12/13/2021			
Downey Cemetery District	3/7/2022			