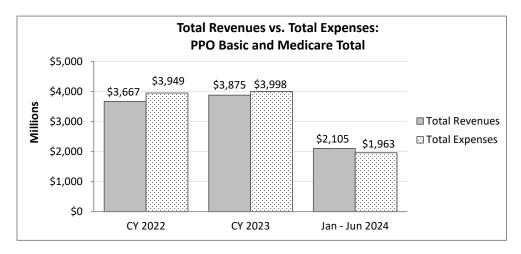
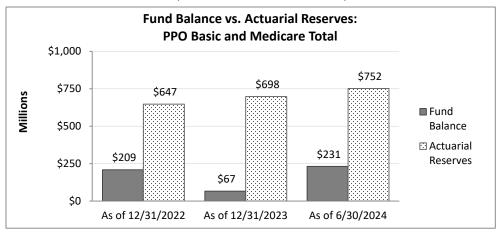
Health Care Fund Status As of June 30, 2024

PPO Health Plans: Basic and Medicare Total

In the graph below, total revenues and total expenses are provided for the full calendar years for 2022 and 2023 while 2024 includes transactions for January through June 2024.



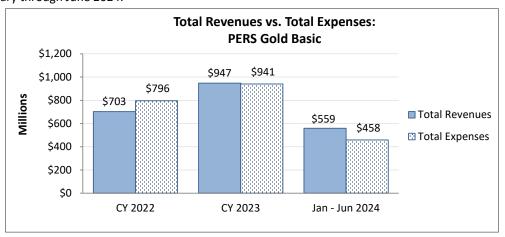


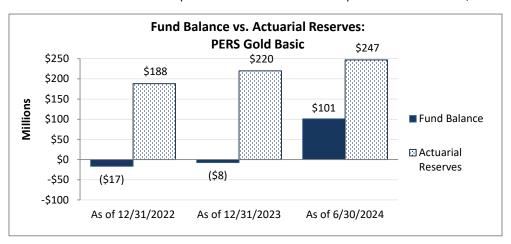
Fund Balance vs Actuarial Reserves, as of 6/30/2024: PPO Basic and Medicare Total				
Enrollment	401,520			
Fund Balance *	\$231,473,820			
Actuarial Reserves **	\$752,194,055			
Surplus/(Deficit) ***	(\$520,720,235)			
Surplus/(Deficit) PMPM	(\$108.07)			

- * Fund balance accounts for encumbered dollars and other fund allocation adjustments.
- ** Actuarial Reserves for PPO include medical and pharmacy incurred but not reported (IBNR) claim liability, continuity of care liability, administrative liability, and risk-based capital (RBC) components.
- *** Surplus/(Deficit) equals fund balance minus actuarial reserves.

PPO Health Plans: PERS Gold Basic

In the graph below, total revenues and total expenses are provided for the full calendar years for 2022 and 2023 while 2024 includes transactions for January through June 2024.





Fund Balance vs Actuarial Reserves, as of 6/30/2024: PERS Gold Basic			
Enrollment	137,453		
Fund Balance *	\$100,837,574		
Actuarial Reserves **	\$246,885,922		
Surplus/(Deficit) ***	(\$146,048,348)		
Surplus/(Deficit) PMPM	(\$88.54)		

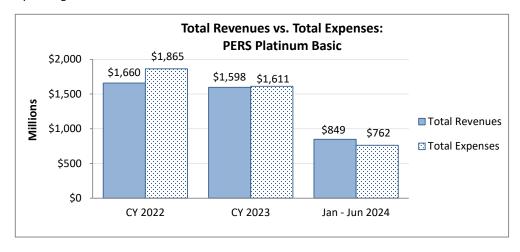
^{*} Fund balance accounts for fund allocation adjustments.

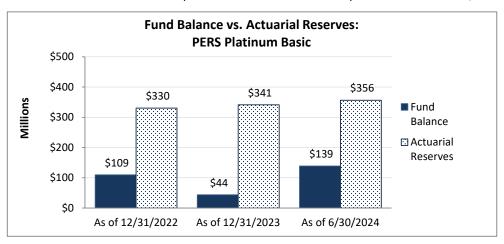
^{**} Actuarial Reserves for PPO include medical and pharmacy incurred but not reported (IBNR) claim liability, continuity of care liability, administrative liability, and risk-based capital (RBC) components.

^{***} Surplus/(Deficit) equals fund balance minus actuarial reserves.

PPO Health Plans: PERS Platinum Basic

In the graph below, total revenues and total expenses are provided for the full calendar years for 2022 and 2023 while 2024 includes transactions for January through June 2024.



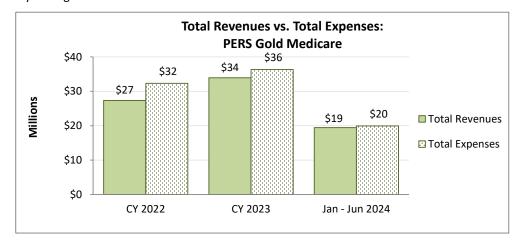


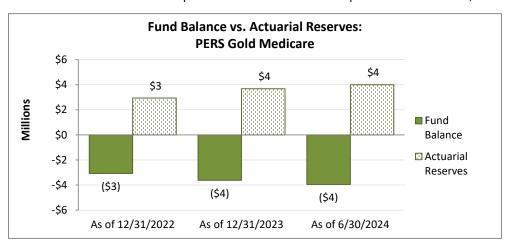
Fund Balance vs Actuarial Reserves, as of 6/30/2024: PERS Platinum Basic			
Enrollment	111,153		
Fund Balance *	\$138,972,948		
Actuarial Reserves **	\$356,206,312		
Surplus/(Deficit) ***	(\$217,233,364)		
Surplus/(Deficit) PMPM	(\$162.86)		

- * Fund balance accounts for fund allocation adjustments.
- ** Actuarial Reserves for PPO include medical and pharmacy incurred but not reported (IBNR) claim liability, continuity of care liability, administrative liability, and risk-based capital (RBC) components.
- *** Surplus/(Deficit) equals fund balance minus actuarial reserves.

PPO Health Plans: PERS Gold Medicare

In the graph below, total revenues and total expenses are provided for the full calendar years for 2022 and 2023 while 2024 includes transactions for January through June 2024.



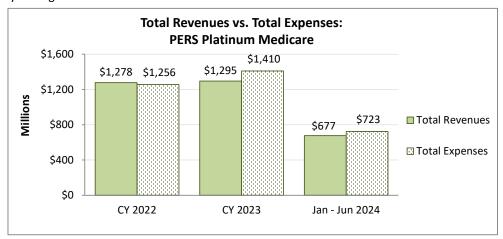


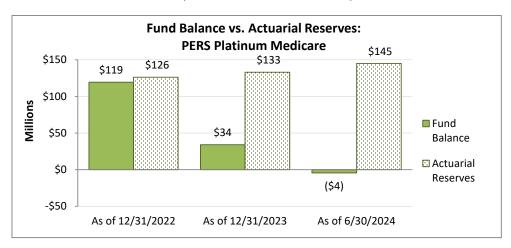
Fund Balance vs Actuarial Reserves, as of 6/30/2024: PERS Gold Medicare			
Enrollment	4,843		
Fund Balance *	(\$3,954,472)		
Actuarial Reserves **	\$3,994,971		
Surplus/(Deficit) ***	(\$7,949,443)		
Surplus/(Deficit) PMPM	(\$136.79)		

- * Fund balance accounts for encumbered dollars and other fund allocation adjustments.
- ** Actuarial Reserves for PPO include medical and pharmacy incurred but not reported (IBNR) claim liability, continuity of care liability, administrative liability, and risk-based capital (RBC) components.
- *** Surplus/(Deficit) equals fund balance minus actuarial reserves.

PPO Health Plans: PERS Platinum Medicare

In the graph below, total revenues and total expenses are provided for the full calendar years for 2022 and 2023 while 2024 includes transactions for January through June 2024.

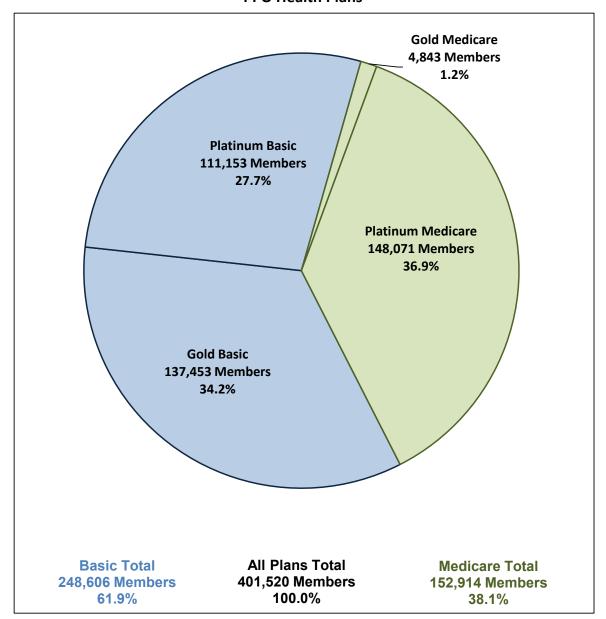




Fund Balance vs Actuarial Reserves, as of 6/30/2024: PERS Platinum Medicare			
Enrollment	148,071		
Fund Balance *	(\$4,382,230)		
Actuarial Reserves **	\$145,106,850		
Surplus/(Deficit) ***	(\$149,489,080)		
Surplus/(Deficit) PMPM	(\$84.13)		

- * Fund balance accounts for encumbered dollars and other fund allocation adjustments.
- ** Actuarial Reserves for PPO include medical and pharmacy incurred but not reported (IBNR) claim liability, continuity of care liability, administrative liability, and risk-based capital (RBC) components.
- *** Surplus/(Deficit) equals fund balance minus actuarial reserves.

Enrollment As of June 30, 2024 PPO Health Plans



Enrollment				
Plan Name	2022	2023	2024	
PERS Gold Basic	130,036	140,524	137,453	
PERS Platinum Basic	146,992	124,934	111,153	
PERS Gold Medicare	3,872	4,610	4,843	
PERS Platinum Medicare	149,101	149,347	148,071	
Total Basic and Medicare	430,001	419,415	401,520	