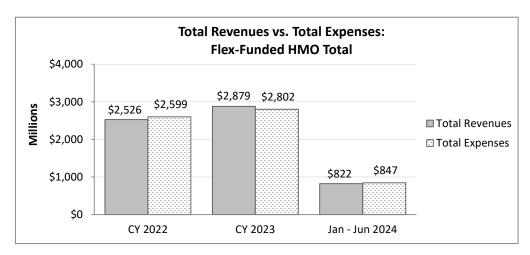
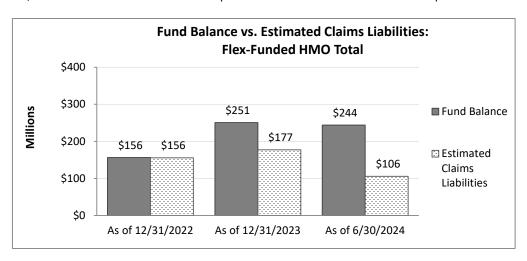
Health Care Fund Status As of June 30, 2024 Flex-Funded HMO Health Plans Total

In the graph below, total revenues and total expenses are provided for the full calendar years for 2022 and 2023 while 2024 includes transactions for January through June 2024.



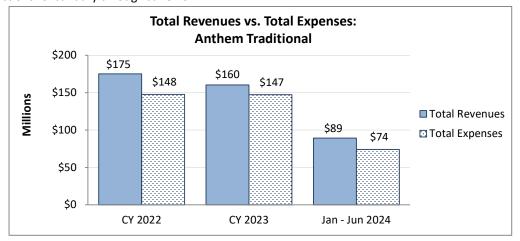


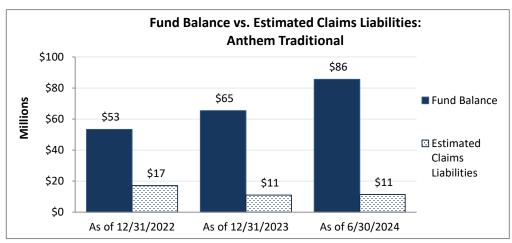
| Fund Balance vs Actuarial Reserves, as of 6/30/2024: Flex-Funded HMO Total | |
|--|---------------|
| Enrollment | 176,939 |
| Fund Balance * | \$244,020,192 |
| Estimated Claims Liabilities ** | \$105,673,880 |
| Surplus/(Deficit) *** | \$138,346,312 |
| Surplus/(Deficit) PMPM | \$65.16 |

- * Fund balance accounts for encumbered dollars for all expenses related to the final accounting for the 2022 contract year, 2023 contract year and other expenses.
- ** Estimated Claims Liabilities for HMO include medical and pharmacy incurred but not reported (IBNR) liability.
- *** Surplus/(Deficit) equals fund balance minus estimated claims liabilities.

Flex-Funded HMO Health Plans: Anthem Traditional

In the graph below, total revenues and total expenses are provided for the full calendar years for 2022 and 2023 while 2024 includes transactions for January through June 2024.



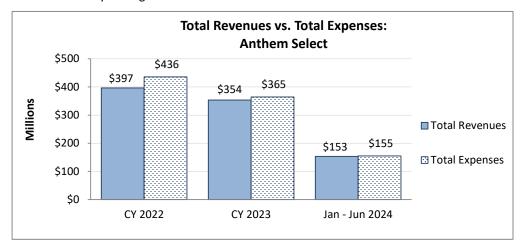


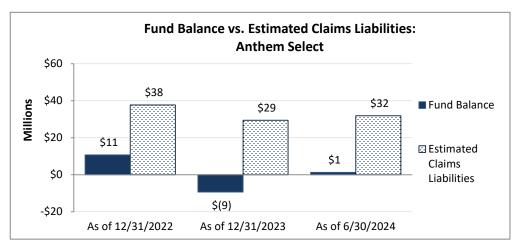
| Fund Balance vs Actuarial Reserves, as of 6/30/2024: Anthem Traditional | | |
|---|--------------|--|
| Enrollment | 11,843 | |
| Fund Balance * | \$85,557,865 | |
| Estimated Claims Liabilities ** | \$11,366,649 | |
| Surplus/(Deficit) *** | \$74,191,217 | |
| Surplus/(Deficit) PMPM | \$522.05 | |

- * Fund balance accounts for encumbered dollars for all expenses related to the final accounting for the 2022 contract year, 2023 contract year and other expenses.
- ** Estimated Claims Liabilities for HMO include medical and pharmacy incurred but not reported (IBNR) liability.
- *** Surplus/(Deficit) equals fund balance minus estimated claims liabilities.

Flex-Funded HMO Health Plans: Anthem Select

In the graph below, total revenues and total expenses are provided for the full calendar years for 2022 and 2023 while 2024 includes transactions for January through June 2024.



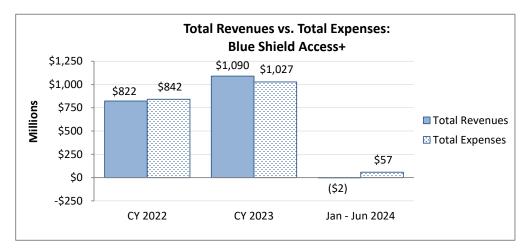


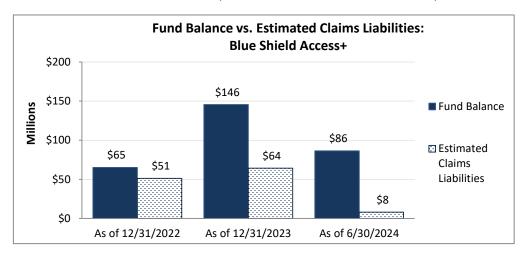
| Fund Balance vs Actuarial Reserves, as of 6/30/2024: Anthem Select | | |
|--|----------------|--|
| Enrollment | 32,190 | |
| Fund Balance * | \$1,294,772 | |
| Estimated Claims Liabilities ** | \$31,880,960 | |
| Surplus/(Deficit) *** | (\$30,586,188) | |
| Surplus/(Deficit) PMPM | (\$79.18) | |

- * Fund balance accounts for encumbered dollars for all expenses related to the final accounting for the 2022 contract year, 2023 contract year and other expenses.
- ** Estimated Claims Liabilities for HMO include medical and pharmacy incurred but not reported (IBNR) liability.
- *** Surplus/(Deficit) equals fund balance minus estimated claims liabilities.

Flex-Funded HMO Health Plans: Blue Shield Access+

In 2024, Blue Shield Access+ converted from a flex-funded model to a fully insured model. Revenue and expense transactions for fully insured plans are not in the scope of this report. The graphs below show historical 2022 and 2023 data based on the previous flex-funded model. The 2024 result reflects the claims run-out and reconciliations from prior years.



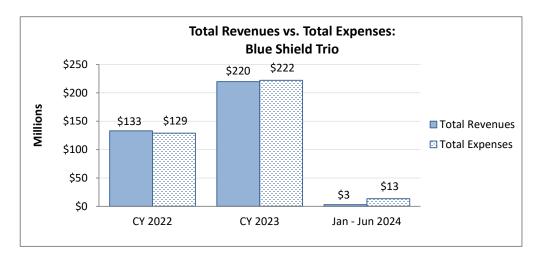


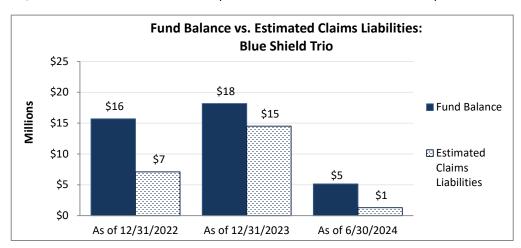
| Fund Balance vs Actuarial Reserves, as of 6/30/2024: Blue Shield Access+ | |
|--|--------------|
| Enrollment | • |
| Fund Balance * | \$86,401,603 |
| Estimated Claims Liabilities ** | \$7,976,029 |
| Surplus/(Deficit) *** | \$78,425,574 |
| Surplus/(Deficit) PMPM | - |

- * Fund balance accounts for encumbered dollars for all expenses related to the final accounting for the 2022 contract year, 2023 contract year and other expenses.
- ** Estimated Claims Liabilities for HMO include medical and pharmacy incurred but not reported (IBNR) liability.
- *** Surplus/(Deficit) equals fund balance minus estimated claims liabilities.

Flex-Funded HMO Health Plans: Blue Shield Trio

In 2024, Blue Shield Trio converted from a flex-funded model to a fully insured model. Revenue and expense transactions for fully insured plans are not in the scope of this report. The graphs below show historical 2022 and 2023 data based on the previous flex-funded model. The 2024 result reflects the claims run-out and reconciliations from prior years.



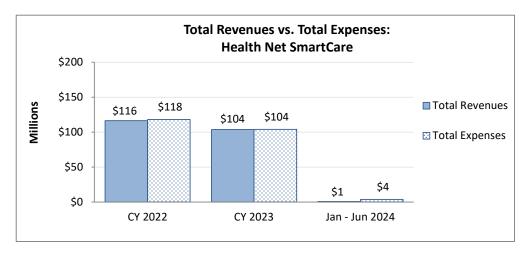


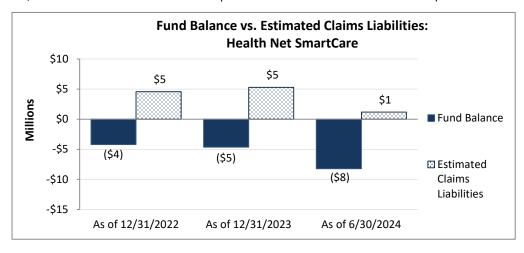
| Fund Balance vs Actuarial Reserves, as of 6/30/2024: Blue Shield Trio | | |
|--|-------------|--|
| Enrollment | - | |
| Fund Balance * | \$5,127,731 | |
| Estimated Claims Liabilities ** | \$1,292,022 | |
| Surplus/(Deficit) *** | \$3,835,710 | |
| Surplus/(Deficit) PMPM | - | |

- * Fund balance accounts for encumbered dollars for all expenses related to the final accounting for the 2022 contract year, 2023 contract year and other expenses.
- ** Estimated Claims Liabilities for HMO include medical and pharmacy incurred but not reported (IBNR) liability.
- *** Surplus/(Deficit) equals fund balance minus estimated claims liabilities.

Flex-Funded HMO Health Plans: Health Net SmartCare

Health Net SmartCare is no longer part of CalPERS plan offerings as of 2024. The graphs below show historical 2022 and 2023 data. The 2024 result reflects the claims run-out and reconciliations from prior years.



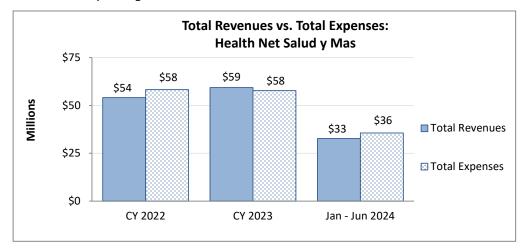


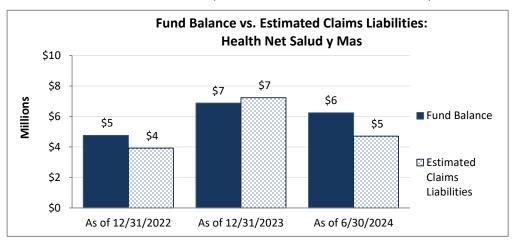
| Fund Balance vs Actuarial Reserves, as of 6/30/2024: Health Net SmartCare | | |
|--|---------------|--|
| Enrollment | - | |
| Fund Balance * | (\$8,222,958) | |
| Estimated Claims Liabilities ** | \$1,193,906 | |
| Surplus/(Deficit) *** | (\$9,416,864) | |
| Surplus/(Deficit) PMPM | - | |

- * Fund balance accounts for encumbered dollars for all expenses related to the final accounting for the 2022 contract year, 2023 contract year and other expenses.
- ** Estimated Claims Liabilities for HMO include medical and pharmacy incurred but not reported (IBNR) liability.
- *** Surplus/(Deficit) equals fund balance minus estimated claims liabilities.

Flex-Funded HMO Health Plans: Health Net Salud y Mas

In the graph below, total revenues and total expenses are provided for the full calendar years for 2022 and 2023 while 2024 includes transactions for January through June 2024.



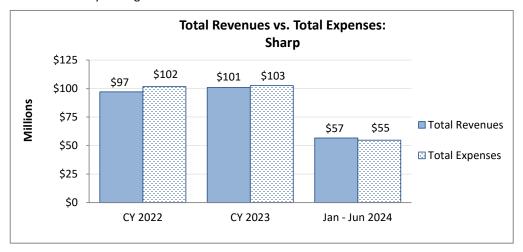


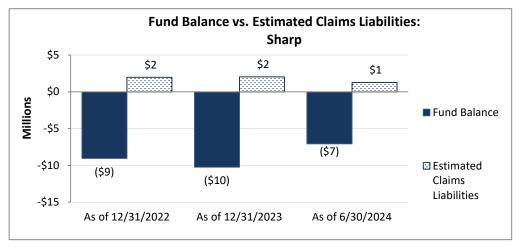
| Fund Balance vs Actuarial Reserves, as of 6/30/2024: Health Net Salud y Mas | | |
|--|-------------|--|
| Enrollment | 12,640 | |
| Fund Balance * | \$6,235,341 | |
| Estimated Claims Liabilities ** | \$4,710,696 | |
| Surplus/(Deficit) *** | \$1,524,645 | |
| Surplus/(Deficit) PMPM | \$10.05 | |

- * Fund balance accounts for encumbered dollars for all expenses related to the final accounting for the 2022 contract year, 2023 contract year and other expenses.
- ** Estimated Claims Liabilities for HMO include medical and pharmacy incurred but not reported (IBNR) liability.
- *** Surplus/(Deficit) equals fund balance minus estimated claims liabilities.

Flex-Funded HMO Health Plans: Sharp

In the graph below, total revenues and total expenses are provided for the full calendar years for 2022 and 2023 while 2024 includes transactions for January through June 2024.



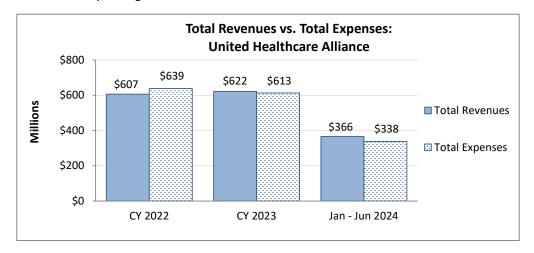


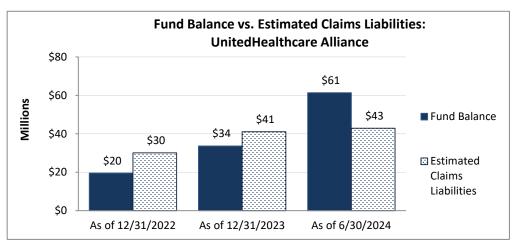
| Fund Balance vs Actuarial Reserves, as of 6/30/2024: | | |
|--|---------------|--|
| Sharp | | |
| Enrollment | 14,551 | |
| Fund Balance * | (\$7,065,173) | |
| Estimated Claims Liabilities ** | \$1,280,906 | |
| Surplus/(Deficit) *** | (\$8,346,079) | |
| Surplus/(Deficit) PMPM | (\$47.80) | |

- * Fund balance accounts for encumbered dollars for all expenses related to the final accounting for the 2022 contract year, 2023 contract year and other expenses.
- ** Estimated Claims Liabilities for HMO include medical and pharmacy incurred but not reported (IBNR) liability.
- *** Surplus/(Deficit) equals fund balance minus estimated claims liabilities.

Flex-Funded HMO Health Plans: UnitedHealthcare Alliance

In the graph below, total revenues and total expenses are provided for the full calendar years for 2022 and 2023 while 2024 includes transactions for January through June 2024.



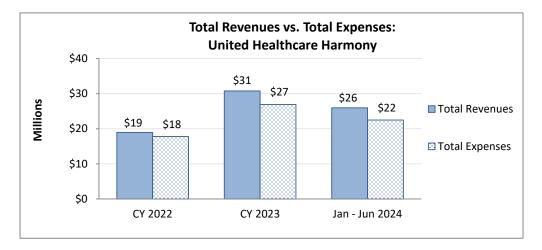


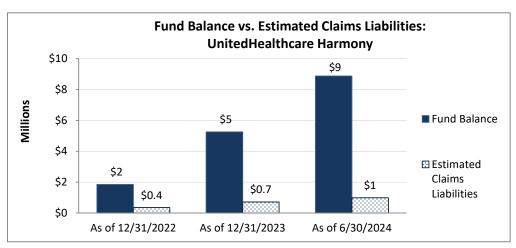
| Fund Balance vs Actuarial Reserves, as of 6/30/2024: UnitedHealthcare Alliance | | |
|--|--------------|--|
| Enrollment | 76,359 | |
| Fund Balance * | \$61,352,785 | |
| Estimated Claims Liabilities ** | \$42,861,238 | |
| Surplus/(Deficit) *** | \$18,491,547 | |
| Surplus/(Deficit) PMPM | \$20.18 | |

- * Fund balance accounts for encumbered dollars for all expenses related to the final accounting for the 2022 contract year, 2023 contract year and other expenses.
- ** Estimated Claims Liabilities for HMO include medical and pharmacy incurred but not reported (IBNR) liability.
- *** Surplus/(Deficit) equals fund balance minus estimated claims liabilities.

Flex-Funded HMO Health Plans: UnitedHealthcare Harmony

In the graph below, total revenues and total expenses are provided for the full calendar years for 2022 and 2023 while 2024 includes transactions for January through June 2024.



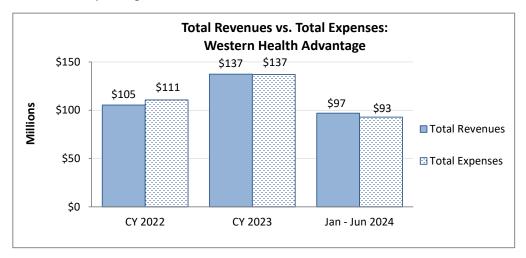


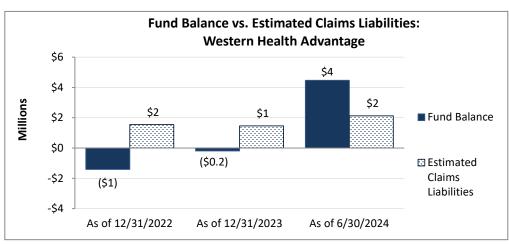
| Fund Balance vs Actuarial Reserves, as of 6/30/2024: UnitedHealthcare Harmony | | |
|---|-------------|--|
| Enrollment | 7,245 | |
| Fund Balance * | \$8,871,581 | |
| Estimated Claims Liabilities ** | \$984,565 | |
| Surplus/(Deficit) *** | \$7,887,017 | |
| Surplus/(Deficit) PMPM | \$90.72 | |

- * Fund balance accounts for encumbered dollars for all expenses related to the final accounting for the 2022 contract year, 2023 contract year and other expenses.
- ** Estimated Claims Liabilities for HMO include medical and pharmacy incurred but not reported (IBNR) liability.
- *** Surplus/(Deficit) equals fund balance minus estimated claims liabilities.

Flex-Funded HMO Health Plans: Western Health Advantage

In the graph below, total revenues and total expenses are provided for the full calendar years for 2022 and 2023 while 2024 includes transactions for January through June 2024.

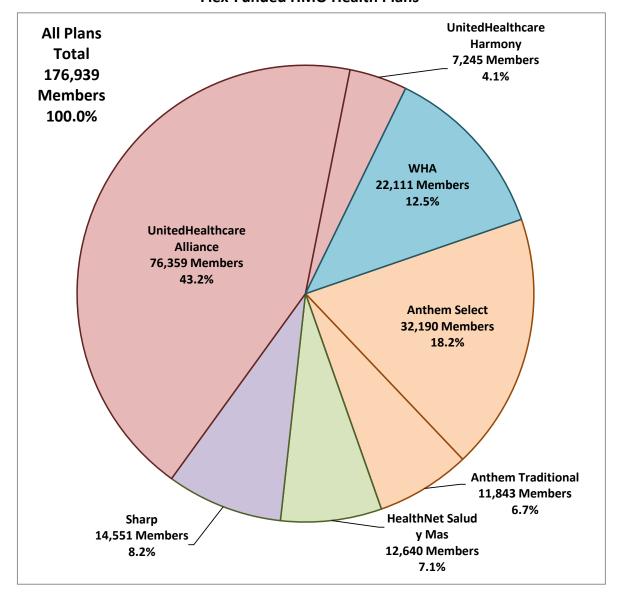




| Fund Balance vs Actuarial Reserves, as of 6/30/2024: Western Health Advantage | | |
|---|-------------|--|
| Enrollment | 22,111 | |
| Fund Balance * | \$4,466,644 | |
| Estimated Claims Liabilities ** | \$2,126,911 | |
| Surplus/(Deficit) *** | \$2,339,733 | |
| Surplus/(Deficit) PMPM | \$8.82 | |

- * Fund balance accounts for encumbered dollars for all expenses related to the final accounting for the 2022 contract year, 2023 contract year and other expenses.
- ** Estimated Claims Liabilities for HMO include medical and pharmacy incurred but not reported (IBNR) liability.
- *** Surplus/(Deficit) equals fund balance minus estimated claims liabilities.

Enrollment As of June 30, 2024 Flex-Funded HMO Health Plans



| Enrollment | | | |
|---------------------------|---------|---------|---------|
| Plan Name | 2022 | 2023 | 2024 |
| Anthem Select | 48,913 | 38,598 | 32,190 |
| Anthem Traditional | 11,202 | 11,640 | 11,843 |
| Blue Shield Access+ | 79,179 | 98,050 | - |
| Blue Shield Trio | 18,890 | 32,975 | - |
| Health Net Salud y Mas | 12,721 | 12,021 | 12,640 |
| Health Net SmartCare | 9,985 | 8,199 | - |
| Sharp | 14,689 | 14,346 | 14,551 |
| UnitedHealthcare Alliance | 73,723 | 71,346 | 76,359 |
| UnitedHealthcare Harmony | 3,000 | 4,719 | 7,245 |
| Western Health Advantage | 13,853 | 16,729 | 22,111 |
| Total Flex-Funded HMO | 286,155 | 308,623 | 176,939 |